

Basildon Dental Foundation Training Scheme

Autumn Term Programme 2016 - 2017



Developing people for health and healthcare www.hee.nhs.uk

Education Centre, Basildon Hospital



Education Centre

Basildon Hospital, Netherr**a**yne, Basildon. SS16 5NL ☎ 01268 524900 Ext 3915

Director of Postgraduate Dentistry	Mr. Alex Baxter BDS MMEdSci FDSRCPS (Glasg), FDS (Rst Dent), RCPS
Postgraduate Dental Tutor	Mr. Mansoor Qureshi BDS (U Lond) DGDP(UK)
Postgraduate Centre Manager	Mrs. Janet Ferriter
Regional Advisor Dental Foundation Training	Dr. Peter Cranfield PhD, BDS, DIC, DGDP(UK) PgCert
Regional Dental Education Facilitator	Ms. Liz Hope
Regional Dental Administrator	ТВС
Training Programme Director Basildon Scheme	Andrea Ogden BSc BDS MJDF PgCert 273 Southend Road Stanford-le-Hope Essex SS17 8HD Therefore Practice: 01375 675710 Mobile: 07843 021807 Image: Andrea.ogden@nhs.net

Programme published by Health Education England—East of England 2-4 Victoria House, Capital Park, Fulbourn, Cambridge. CB21 5XB 201223 597768

Autumn Term

Venues and Subjects



Friday 2nd September	Welcome and Introductions to	
-	Foundation Training by Assessment	A4, Education Centre, Basildon
Thursday 8th September	Difficult Communication Scenarios	
-	Treatment planning and Record keeping) Orsett hall
Friday 9th September	Foundation Skills	
-	Trainer Workshop	Orsett Hall
Friday 16th September	Hints and Tips	
-	Pain Diagnosis and Management	B2, Education Centre, Basildon
Friday 23rd September	Periodontal Overview	
-	R0	oom 4 , Simulation Suite, Basildon
Friday 30th September	Radiography	
-	Orthodontics	B4, Education Centre, Basildon
Friday 7th October	Team Working in the Dental Surgery	
Friday 7th October	Team Working in the Dental Surgery Managing Anxious Patients	B2, Education Centre, Basildon
Friday 7th October Tuesday 18th October		B2, Education Centre, Basildon
	Managing Anxious Patients	B2, Education Centre, Basildon Education Centre, Basildon
	Managing Anxious Patients	



Autumn Term

Venues and Subjects

Friday 28th October	Endodontics- A Practical Introduction
	Room 2 & 4, Simulation Suite Basildon
Thursday 3rd November	Vital Crowns
-	Advanced Treatment Planning A1, Education Centre, and Simulation Suite Basildon
Monday-Friday	Cascade
7th-11th November	Communication Workshops
•	British School of Racing, Newmarket
Friday 2nd December	Minor Oral Surgery
•	Rooms 1 and 4, Simulation Suite Basildon
Monday 5th December	Dental Core Training
	Foundation Skills Marking B2, Education Centre, Basildon

Coursework Deadlines

First 12 Foundation Skills TopicsMonday 5th DecemberAudit PresentationFriday 7th AprilSecond 12 Foundation Skills TopicsFriday 5th MayCase PresentationFriday 7th July

Important Dates

Spring term

Summer Term

BDA Conference

Friday 10th February - Friday 7th April Friday 28th April - Friday 7th July Thursday 25th May - Saturday 27th May

Friday 2nd September

A4, Education Centre, Baildon



Morning Session

CPD = 2.5 Hrs

9.30am Welcome and Introductions.



Dr Andrea Ogden.

Training Programme Director

What is 'Foundation Training by Assessment?' All will be revealed! A chance for introductions to your peers and the Basildon Educational Team. Establishing an outline as to what is expected of you and what you should expect from the Day Release Course. Giving you clear guidance as to how to make the most of the unique opportunity that is Foundation Training.

Objectives

• To recognise that there is a change necessary to move from undergraduate to professional person.

- Have a clear understanding of what is expected of yourself throughout the year
- Have a clear understanding of how the Day Release Course is tailored to meet your requirements.



Friday 2nd September

A4, Education Centre, Basildon

Afternoon Session

CPD = 2.5 Hrs

2.00pm The E-Portfolio

Dr Andrea Ogden.

Training Programme Director

Your electronic Portfolio will be a key learning tool throughout your Foundation Training. It will also be a valuable document to record your assessments, clinical activity and reflections. Providing an important piece of evidence to mark how you have progressed from a 'safe beginner' into an independent practitioner.

Objectives

- Understand the Assessments involved throughout the year
- Understand each section of the E-Portfolio and what it's use is.

- Identify the various assessments required and their deadlines.
- Feel confident in accessing and using the E-Portfolio effectively.



Thursday 8th September

Orsett Hall, Prince Charles Avenue, Grays, Essex RM16 3HS

Morning Session

Arrival and Coffee

10.00 am

9.30 am

First morning Session : Communication and whole patient care in the real world.

Dr Payal Sharma General Dental Practitioner

Objectives

- To introduce foundation dentists to difficult situations that they may face in practice and some ways to over-come them.
- Practice the communication skills that are most effective at dealing with adverse outcomes.

Learning outcomes

Become more confident in having difficult conversations with patients and staff.

12.00 noon Complaints/ Rules & Regulations/ Record Keeping.



Mr Mohammed Chohan & Mr Jinesh Vaghela

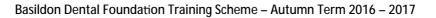
General Dental Practitioners

Objectives

- Overview of what if expected from NHS Dentists in England.
- Mandatory services under the nGDS.
- What is available under the NHS.
- A better knowledge of the rules and procedures involved in the General Dental Services regulations.

Learning outcomes

A better knowledge of the rules and procedures involved in the General Dental Services regulations.





CPD = 2.5 Hrs



Thursday 8th September

Orsett Hall, Prince Charles Avenue, Grays, Essex RM16 3HS

Afternoon Session

CPD = 2.5Hrs

2.30pm

Complaints/ Rules & Regulations/ Record Keeping Continued.

5.30pm Relaxation Time

Please feel free to check into your room and use the hotel facilities Meet in the bar for dinner between 7.30 and 8pm

8.00pm Dinner



Friday 9th September

Orsett Hall, Prince Charles Avenue, Grays, Essex RM16 3HS



Morning Session

CPD = 2.5 Hrs

09.45am Foundation Skills.



to attend the whole day

Dr Hassan Abbass

!st year Associate

All Foundation Dentists within the East of England are required to complete various items of project work during their training year, one of which is the foundation skills project. From the start to the end of this training year you will be providing care and treatment to the patients allocated to you. The project is about writing a brief factual account of what you actually do in delivering the dental services to your

patients. You are then encouraged to examine your account in the several areas of primary dental care and provide your detailed personal reflection on the matters concerned.

Completion of this is an essential part of fulfilling very many of the competencies within the Professional, Management and Leadership Domains that are required for satisfactory completion of Dental Foundation Training. The project includes a checklist to cross reference the areas you cover in your work with the competencies from the DFT curriculum. This will be recorded in your E-Porftolio.

Objectives

• To gain an understanding in the role and what is required for Foundation Skills

Learning outcomes

• Have a clear understanding of the process of completing Foundation skills and the deadlines

12.30pm Lunch

Afternoon Session

1.30-5.30pm

CPD = 2.5 Hrs

Educational Supervisor and Foundation Dentist Group Work.



Friday 16th September

B2, Education Centre, Basildon

Morning Session

CPD = 2.5 Hrs

9.30am Hints and Tips.



Mr Pomi Datta. General Dental Practitioner

Mr Datta is a GDP who has been in Vocational training for the last 23 years. He is a Board member of the Faculty of GDP since 1997 and also the Diploma Tutor for MJDF (RCS) Examinations. He has done several post graduate examinations and despite being a pensioner has recently embarked on further dental studies. He continues to practice in a NHS practice and is happy to share his successes and failures with his colleagues.

Mr Datta will be sharing a lifetime of practical clinical experiences with you. (Which hopefully may help in the provision of dental treatment to patients under your care). To give you guidance on how to select and prepare for your case presentations. (Which if done well may be useful in your future "Postgraduate Examinations").

This session has always rated highly with past FD groups.

Objectives

- To identify the clinical difficulties the FD1's currently face in General Dental practice.
- To illustrate possible techniques there may consider in overcoming them.
- To update their case selection criteria, and possible suggestions on their presentation skills.
- To recognise that there is a change necessary to move from undergraduate to professional person

- Improve their diagnostic and clinical management of routine and complex cases.
- Improve case selection and presentation skills.

Friday 16th September

B2, Education Centre, Basildon



Afternoon Session

CPD = 2.5 Hrs

2.00pm Pain Diagnosis and Management



Mr Mahendran Rajeeven

General Dental Practitioner

Raj has completed a Masters degree in Endodontics at Queens Mary University of London, and works across two practices providing an endodontic service as well as being a DFT trainer.

During his MSc, his research project focused on the management of patients with persistent dentoalveolar pain, and is currently working on publishing his research in scientific journals.

Todays talk is to provide an understanding of pain theories/mechanisms, to provide a differential diagnosis of dental and nondental pain and to be aware of the pharmacological options available for dental pain. To discuss various types of local anaesthetic blocks.

Objectives

- To be able to diagnose and manage dental orofacial pain.
- To provide a differential diagnosis for dental pain.
- Discuss the various pharmacological options that are available for dental pain.
- To provide a differential diagnosis of orofacial pain complaints.

- To be able to provide a differential diagnosis for dental and non-dental pain.
- To be aware of the various pharmacological options to treat pain and the various types of local anaesthetic blocks.
- How to undertake a detailed examination of the orofacial structures which may be responsible for the patient's complaint.



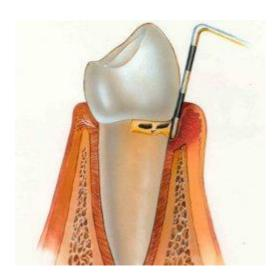
Friday 23rd September

Room 4, Simulation Suite, Basildon

All day Session

CPD = 5 Hrs

9.30am Periodontal Overview



Mr Imran Sharief

Specialist Periodontist

Imran is a Specialist Periodontist at Norfolk Dental Specialists. His professional exposure to a number of different areas within dentistry has provided him the necessary skills in the following areas: periodontal treatment, dental implants, oral surgery and conscious sedation. This session with the specialist periodontist, will help to highlight the most effective treatment planning and managements strategies for our patients with a periodontal problem. Imran will seek to identify risk factors and signs that can assist with correct assessment of vulnerable patients and discuss the most up to date

also explore some of the com-mon pitfalls that unwary GDP's can encounter when deal-ng with chronic periodontal disease in all its various forms.

Objectives

- Understand the principle aetiology and risk factors of periodontal disease
- Understand the limitations of our diagnostic tools
- Understand the indications for the different periodontal surgical techniques (gingivectomy, open flap debridement, modified Widman flap, apically repositioned flap).

- Review the aetiology & risk factors for periodontal disease
- Refresh skills in periodontal history taking and examination.
- Review the screening, diagnosis and treatment of periodontal disease in general practice.
- Appreciate the different periodontal surgical techniques, in managing periodontal disease

Friday 30th September

B4, Education Centre, Basildon



CPD = 5 Hrs

All day Session

9.30am Radiography/Orthodontics





General Dental Practitioner

An overview of radiography in practice and pathology we might encounter in general practice.

A recap into dental development. How, when and what to refer. Assessment of some cases. What orthodontics can be done by the GDP and what courses are available.

Radiology Objectives

- Radiological interpretation—Can You Do It?
- Understanding normal radiographic anatomy
- Overview of rules and regulations in practice governing ionising radiation.

Radiology Learning outcomes

- Have an insight into their own interpretative radiographic skills.
- Be familiar with normal anatomy
- Able to identify and rectify radiographic faults

Orthodontic Objectives

- Tooth development and eruption dates
- Types of orthodontic treatment
- How, when and what to refer
- Simple orthodontics and courses aimed at the GDP

Orthodontic Learning outcomes

- Understand normal patterns of tooth eruption I
- dentify malocclusions and understand the protocols and indications for orthodontic referrals
- Have an insight in how they can develop their own orthodontic skills





Friday 7th October

B2, Education Centre, Basildon

Morning Session

CPD = 2.5 Hrs

Team Working in the Dental Surgery 9.30am



Your Dental Nurse is invited to attend the whole day

Dr Andrea Ogden Training Programme Director

An introduction into team working in the dental environment. How to communicate with different team members effectively and how to get the most out of them. Working effectively in the Practice depends upon teamwork. From studying the England national sports teams it is obvious that: most teams need to be well selected; most teams need to train together to be successful; most teams need to achieve success; most teams need to improve. Is the dental team any different?

Today we shall be bringing our Dental Nurses to the Day Release Course and we shall be working together to try to build up a pattern of good teamwork. We shall be trying to understand how people work together in teams and what makes us act in certain ways. This will give us help in understanding difficulties in the team building process. We shall also look at how an effective team can work to provide improved patient care not only in the surgery but also throughout the whole practice. We shall also have a chance to discuss difficulties experienced by ourselves in the process of team-working and learn how to overcome some of these difficulties.

Objectives

- This session will cover the roles of the Dental Nurse and Dentist in the surgery and how they fit together
- To highlight the disparity between Nurse and Dentist expectation of each other
- To furnish the team with methods to improve communication and team working

- To better understand the roles of the team members
- To know what responsibilities you and the nurse have in the surgery
- To maximise efficiency in the dental team to improve working relation-ships and patient experiences.

Friday 7th October

B4, Education Centre, Basildon

Afternoon Session

Managing Anxious Patients 2.00pm

Miss Amy Schiller

Opperational Director for Community Dental Services, Suffolk

Amy Operational Director is for Community Dental Services in Suffolk. She has five years experience in NHS and private general practice and 10 years+ experience in community dental services. Range of patients: Special care/prisons/ domiciliary/phobics. She currently runs community services in Suffolk and treats phobics with inhalation sedation. She has been a Dental Foundation Trainer for 6 years.

An interactive session exploring the causes of patient anxiety and the mechanisms dentists and other members of the dental team can employ to help alleviate it.

Objectives

- To provide an overview of the causes of patient anxiety and look at the ways in which the whole dental team can help to reduce anxiety.
- Aim to give the confidence and skills to treat or refer anxious patients appropriately.

Learning outcomes

- Able to identify causes of patient anxiety
- Able to describe techniques to reduce patient anxiety and demonstrate effective treatment planning for anxious patients.
- Can recognise the role of the Dental Nurse and other team members.



14



CPD = 2.5Hrs



Tuesday 18th October

Education Centre, Basildon

Early Stage Review (ESR)—one to one interview (FDs and TPD)

Early Stage Review of Dental Foundation Training

You will be sent a timetable with your individual time slot closer to the time

This process was developed to get early identification of trainees with additional educational needs and or requiring additional pastoral support.

At week 6, Educational Supervisors (ES), Foundation Dentists (FDs) and Training Programme Directors (TPDs) are asked to complete a report in the E-Portfolio. These also include sections on areas of notable practice and areas of issues and concerns.

The ES will provide feedback on your performance in the DOPs completed in the first few weeks and of your progress and identified learning needs so far.

At the ERS, we will look at how you are settling into the practice, and review your report and that of your ES, and look at significant events and sick days.

Please bring with you your work on Foundation Skills so far. You can also use this opportunity to give feedback on the programme so far this year.

The TPD completes their report independently. Again this reviews the same curriculum domains by reviewing the E-Portfolio and their own observation from study days. They highlight both areas of notable practice and areas of concern.

Following your interview, any action plans and outcomes will be shared with your ES.

PLEASE BRING WITH YOU:

Your work on Foundation skills so far

Thursday 27th October

A1, Education Centre, Basildon



All Day Session

CPD = 5 Hrs

9.30 am Infection Control

Isophar	- m Dental	
	05 log book Ient Manual C	leaning
Practice Name		
Log Book Start Date		
Log Book Start Date		
Log Book Start Date	rig book where all relevant perso	nnel have access.

Mr Jason Stokes Training Programme director

> Since 2007, Jason has been the owner of the Cathedral Street Dental Practice in Norwich. In addition, he undertakes a range of other roles including Dental Tutor (Ipswich Hospital), Dental Foundation Training Programme Director at the East of England Deanery (since 2000), Fitness to Practice Panel Member at the GDC (2004-2013) and member of the Council of the GDC.

> This session will explore current Dental Cross Infection Control—from the perspective of the whole team. This session will look at crow infection from a variety of perspectives—and will show how current guidance can be best applied to our practices.

Objectives

- This session will help delegates apply the new recommendations for Dental practice Cross Infection Control in their everyday practice.
- The session will review the current evidence concerning infectious diseases with special reference to general dental practice.
- This session will offer delegates an opportunity to discuss various possible scenarios such as needle-stick injury and help key surgery workers to consider their actions prior to such a situation occurring.

- Understand the cross infection hazards in General Dental Practice.
- Understand the individuals at risk and how to reduce these risks.
- Have an overview of the application of HTM 01-05



Friday 28th October

Room 2 & 4, Simulation suite, Basildon

All Day Session

CPD = 5 Hrs

9.30am Endodontics—A practical Introduction

PLEASE BRING WITH YOU:

3 Extracted teeth– Molar teeth (ideally at least one upper and one lower) and take Pas of them in the mesio-distal plane and the buccolingual plane. Dr Martin Lazenby Specialist Endodontist

Martin qualified from Bart's and the London Dental School. After completing vocational training in Essex he worked in hospital dentistry, first as and SHO in Oral & Maxillofacial Surgery and then as a Core Trainee in Restorative Dentistry. After this he returned to practice, where he completed and MSc in Endodontics. He now works primarily as an endodontist and splits his

time between the Royal London and private practice in Southend and London's Harley Street.

This session will include revision of basic endodontic diagnosis and treatment planning, a practical session on access cavity design and demonstration and practice of preparing teeth with the ProTaper NiTi rotary file system.

Objectives

- Revision of basic endodontic diagnosis and treatment planning. Including aims of endodontic treatment and the steps of completing orthograde root canal treatment.
- Revision of access cavity design and the opportunity to practice preparing access cavities.
- Introduction of rotary endodontics instruments using the ProTaper rotary file system

- Participants should understand the goals of endodontic treatment and the stages of successful root canal treatment.
- Delegates should understand root canal morphology and be able to design pre-pare access cavities that allow straight-line access to all present root canals without excessive removal of tooth tissue.
- Participants should be able to prepare a root canal system using the ProTaper rotary file system.

Thursday 3rd November

A1 and Room 4, Simulation suite, Basildon



All Day Session

CPD = 5 Hrs

9.30 am Vital Crowns in General Dental Practice



- 1. Extracted unfilled or minimally filled molar or premolar teeth for the first practical.
- Extracted heavily restored molar and premolar teeth for the 2nd practical (2 or 3). Ideally mount the teeth in a lower plastic impression tray. Do not make them touch we don't want contact points. (Mounting them in putty is OK although plaster is better, keep the CEJ clear. If mounting them in silicone putty first dry the roots and

Mr Mike Kelly General Practitioner

Mike Kelly is a GDP working in Edenbridge, Kent. He is well qualified to give this presentation having MGDS, MSc in crown and bridgework and a Postgraduate Teaching Certificate. He is a Training Programme Director at HEKSS West.

Successful crowns are essential in general dental practice as patients expectations are high and want crowns to last forever and look good! A reassessment of where crowns fit in modern NHS general practice. Now that they are done so much later in the restorative cycle how much does classic theory still apply.

Objectives

- Discussion of the role of crowns in modern clinical practice
- Practical exercises preparing intact and damaged teeth.
- Critical analysis of evidence.

- Designing crowns according to remaining tooth tissue
- Choose appropriate burs
- Appreciation of the evidence relating to current practice.



Monday-Friday 7th-11th November

British School of Racing, Snailwell Road, Newmarket, Suffolk, CB8 7NU

All Day Session

You'll be informed which

day/ date you will

be attending.

CPD = 5 Hrs

9.30am Communication Skills with Cascade

Cascade Company

Communication is one of our most important tools in general dental practice. We need to know what our patients want, feel, believe, wish for and fear. We need to be able to tell them about our plans, our hopes, our skills and our procedures. Good communication skills can change practising life beyond recognition. Today through the use of drama, Cascade will help us to improve these skills.

This week is a series of one day presentations by the Cascade Company. This involves all of the seven DFT Schemes in Health Education England—East of England.

On each day two or three members of each Scheme will be present at Newmarket.

You will have the chance to meet and interact with members of the other Schemes in a small group setting.

Learning outcomes

 We should all feel more confident in communicating well with our patients, and colleagues, have a greater repertoire of techniques available, and a better understanding of the theory involved.



Friday 2nd December

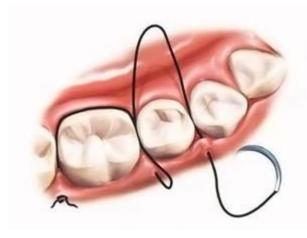
Rooms 1 and 4, Simulation suite, Basildon



All Day Session

CPD = 5 Hrs

9.30am Minor Oral Surgery



Mr David Madden

Consultant Oral Surgeon

The removal of certain wisdom teeth, buried roots, hemisection and certain as-pects of soft tissue surgery are all part of general practice needing no referral. Recognising what you are capable of carrying out, and being confident, are a matter of experience and training.

We will be working with pigs jaws to practice the techniques of bone removal and correct use of instruments to remove teeth.

The afternoon will continue with suturing both in and around the mouth. The various types on suture material, needle sizes and types of suture will be discussed and practiced on pig's jaws.

Objectives

- To explain what are suitable cases for treatment in general practice and more importantly what you should be referring at this stage of your career.
- A look at the equipment and techniques required for minor oral surgery.

- To understand what equipment should be available in practice and how to use it for the safe removal of teeth and wound closure.
- Being able to assess cases and not to attempt the impossible at this stage of your career.



Monday 5th December

B2, Education Centre, Basildon

All Day Session

CPD = 5 Hrs

9.30am Dental Core Training Presentation

One of last years FD's will be coming in to talk to you about the process of application to Core Training and what to ex-pect from the job. You will have time to ask questions about the experience to help you decide if this is the right path for you.

11.00am Foundation Skills with Educational Supervisors

Educational Supervisors Meeting at 9am

One ES per FD is required to attend the whole day

All 24 Foundation Skills Topics are required to be completed by the end of March but 12 (minimum of one from every module) should be completed by this session. You will be paired with another Trainer and assessment of your completed foundation skills will be a shared exercise. Your personal standard will be discussed and the additions/deletions discussed. These changes will need to be made prior to final submission of all 5 once finished at the latest in the time frame above.

Objectives

- To understand the standard required
- To assess two completed foundation skills

Learning outcomes

• To be able to produce 5 foundation skills in time frame as above to a satisfactory standard.

PML Evidence

Sessional Content for e	e-Portfolio
-------------------------	-------------



AppraisalImage: square with the squar		Introductions	Welcome and	E-Portfolio	Difficult Communica- tion scenarios	Rules// Regula- tions/record keeping	Foundation skills/ trainer workshop	Hints and Tips	Pain Diagnosis and Management	Periodontal Over- view
Clinical audit and peer review 	Professionalism									
Confidentiality -	Appraisal			✓			✓			✓
Ethical behaviour ·	Clinical audit and peer review			✓		✓	✓			✓
Ethical behaviour ·	Confidentiality	✓		✓	✓	✓	✓			
Decision making /	Ethical behaviour	✓		✓	✓	✓	✓	✓	✓	✓
Decision making	Critical evaluation	✓		✓			✓	✓	✓	✓
GDC Scope of Practice		✓		✓	✓		✓	✓	✓	✓
Whistleblowing					✓	✓	✓		✓	✓
Management of difficult patients 		✓			✓	✓	✓			
Patient safety ✓	-				✓			✓	✓	✓
Self-awareness ✓		1		✓		✓	✓	✓	✓	✓
Professionalism and Management Basic Life Support training Consent		✓		✓	✓	✓	✓	✓	✓	✓
Basic Life Support training ✓										
ConsentImage: consent of the sector of the sect										
Equality & DiversityGDC StandardsIIIIIGDC StandardsIIIIIReferring patientsIIIIIManagementIIIIIICOSHH regulationsIIIIIIDental equipment selection, care and maintenanceIIIIIIData ProtectionIII <tdi< td="">IIII<</tdi<>					✓	✓	✓		✓	
GDC StandardsImage: constraints and the standards and the s										
NHS complaints procedure Referring patients ✓ ✓		✓		✓		✓	✓		✓	✓
Referring patients v v v v v v v v v v v v v v v v v v v					✓	✓	✓			
Management COSHH regulations Dental equipment selection, care and maintenance ✓ Data Protection ✓ Employment contracts/associate agreements for dentists ✓ Employment Law basics ✓ Finance ✓ Health & Safety requirements in dentistry ✓ Infection control procedures ✓ NHS Rules & Regulations in Dentistry ✓ Prescribing ✓ Range and scope of NHS dental care ✓ Record keeping ✓ Use of emergency drugs ✓ Information Governance ✓ Rafeguarding Children and Adults ✓ Leadership ✓ Quality management and improvement ✓ ✓ Role model ✓ ✓						✓		✓	✓	✓
COSHH regulations Dental equipment selection, care and maintenance ✓ Data Protection ✓ Employment contracts/associate agreements for dentists ✓ Employment Law basics ✓ Finance ✓ Health & Safety requirements in dentistry ✓ Infection control procedures ✓ NHS prescribing ✓ NHS Rules & Regulations in Dentistry ✓ Prescribing, directing, taking, processing and interpreting radiographs ✓ Range and scope of NHS dental care ✓ ✓ Information Governance ✓ ✓ ✓ Safeguarding Children and Adults Leadership ✓ ✓ ✓ Leadership ✓ ✓ ✓ ✓ ✓ ✓ Gole model ✓										
Dental equipment selection, care and maintenance ✓ Data Protection ✓ Employment contracts/associate agreements for dentists ✓ Employment Law basics ✓ Finance ✓ Health & Safety requirements in dentistry ✓ Infection control procedures ✓ NHS prescribing ✓ Prescribing, directing, taking, processing and interpreting radiographs ✓ Range and scope of NHS dental care ✓ Nef energency drugs ✓ Information Governance ✓ Safeguarding Children and Adults ✓ Leadership ✓ Facilitating learning in others ✓ Quality management and improvement ✓ Role model ✓										
Data Protection ✓ Employment contracts/associate agreements for dentists Employment Law basics Finance Health & Safety requirements in dentistry Infection control procedures NHS prescribing NHS Rules & Regulations in Dentistry Prescribing, directing, taking, processing and interpreting radiographs Range and scope of NHS dental care Record keeping Use of emergency drugs Information Governance Safeguarding Children and Adults Leadership Facilitating learning in others Quality management and improvement A <		✓								
Employment contracts/associate agreements for dentists Employment Law basics Finance Health & Safety requirements in dentistry Infection control procedures NHS prescribing NHS Rules & Regulations in Dentistry Prescribing, directing, taking, processing and interpreting radiographs Range and scope of NHS dental care Record keeping V se of emergency drugs Information Governance Safeguarding Children and Adults Leadership Facilitating learning in others V Quality management and improvement V Safeguarding V V V V V V V V V V V V V V V V V V V						✓				
Employment Law basics Finance Health & Safety requirements in dentistry Infection control procedures NHS prescribing NHS Rules & Regulations in Dentistry Prescribing, directing, taking, processing and interpreting radiographs Range and scope of NHS dental care Record keeping V V V V V V V V V V V V V V V V V V V										
Finance Health & Safety requirements in dentistry Infection control procedures NHS prescribing NHS Rules & Regulations in Dentistry Prescribing, directing, taking, processing and interpreting radiographs Range and scope of NHS dental care Record keeping V Use of emergency drugs Information Governance Safeguarding Children and Adults Leadership Facilitating learning in others Quality management and improvement Role model										
Health & Safety requirements in dentistry Infection control procedures NHS prescribing NHS Rules & Regulations in Dentistry Prescribing, directing, taking, processing and interpreting radiographs Range and scope of NHS dental care V Record keeping Use of emergency drugs Information Governance Safeguarding Children and Adults Leadership Facilitating learning in others Quality management and improvement Ne model										
Infection control procedures NHS prescribing NHS Rules & Regulations in Dentistry Prescribing, directing, taking, processing and interpreting radiographs Range and scope of NHS dental care Record keeping Use of emergency drugs Information Governance Safeguarding Children and Adults Leadership Facilitating learning in others Quality management and improvement Role model \checkmark										
NHS prescribing NHS Rules & Regulations in Dentistry Prescribing, directing, taking, processing and interpreting radiographs Range and scope of NHS dental care Image and the scope of										
NHS Rules & Regulations in Dentistry ✓ Prescribing, directing, taking, processing and interpreting radiographs ✓ Range and scope of NHS dental care ✓ ✓ Record keeping ✓ ✓ ✓ Use of emergency drugs ✓ ✓ ✓ ✓ Information Governance ✓ ✓ ✓ ✓ ✓ ✓ ✓ Safeguarding Children and Adults ✓									✓	
Prescribing, directing, taking, processing and interpreting radiographs Range and scope of NHS dental care ✓ ✓ Record keeping ✓						✓				
Range and scope of NHS dental care✓✓Record keeping✓✓✓Use of emergency drugs✓✓✓Information Governance✓✓✓Safeguarding Children and Adults✓✓✓LeadershipFacilitating learning in others✓✓Quality management and improvement✓✓✓Role model✓✓✓✓										
Record keeping Image: Constraint of the second seeping of the second seeping of the second seeping of the second se						✓			✓	
Use of emergency drugs Information Governance Safeguarding Children and Adults Leadership Facilitating learning in others Quality management and improvement Role model	· ·					✓		✓	✓	✓
Information Governance Safeguarding Children and Adults Leadership Facilitating learning in others Quality management and improvement Role model V V V V V V V V V V V V V V V V V V V										
Safeguarding Children and Adults Leadership Facilitating learning in others ✓ Quality management and improvement ✓ ✓ Role model ✓ ✓							✓			
Leadership Facilitating learning in others ✓ Quality management and improvement ✓ ✓ ✓ Role model ✓ ✓ ✓										
Facilitating learning in others ✓ ✓ Quality management and improvement ✓ ✓ ✓ Role model ✓ ✓ ✓										
Quality management and improvementImage: Image:		✓		✓						
Role model 🖌 🖌 🖌		✓		✓	✓	✓	✓			
		✓			✓					
		✓			✓	✓	✓			



PML Evidence

Sessional Content for e-Portfolio

Radiography	Orthodontics	Team Working	Managing Anxious Patients	Infection Control	Endodontics	Vital Crowns	Cascade	Minor Oral Surgery	DCT/ Foundation Skills			
✓	✓	✓					✓		✓			
· •	✓			✓	✓	✓	✓		· ✓			
\checkmark	✓		✓									
✓	✓		✓	✓		✓						
\checkmark	✓	✓	✓	✓	✓	✓	✓					
✓	✓		✓	✓	✓		✓	✓				
	✓											
			/									
1	✓ ✓	✓	✓ ✓	✓	✓	✓	√ √	✓				
$\overline{\checkmark}$	· •	· •	✓	· •	· ✓	· ·	· ✓	✓	✓			
✓			✓		✓		✓	✓	✓			
			√									
							✓ ✓		✓			
✓			✓		✓		✓ ✓	✓	✓ ✓			
•			•		•		•	•	•			
				✓					✓			
✓				✓					✓			
✓									✓			
									✓			
									√ √			
✓				✓					✓ ✓			
-				▼ ✓	✓				▼ ✓			
								✓	✓			
				✓					✓			
✓					✓				✓			
	✓		✓			✓			1			
✓									1			
									✓ ✓			
			\checkmark						▼ ✓			
			•						•			
		✓							✓			
		✓	✓		✓	✓	✓	✓	✓			
		✓	✓						✓			
		✓	√		✓		✓	✓	✓			

Speakers

Autumn Term 2016 - 2017

Dr Payal Sharma

Smile Impressions 27 Rectory Road Grays Essex RM17 5SQ 201375 373409

Mr Mohammed Chohan

Cobbins Brook Dental Practice 28 Honey Lane Waltham Abbey Essex EN9 3BY 201992 711199

Mr Jinesh Vighela

Cobbins Brook Dental Practice 28 Honey Lane Waltham Abbey Essex EN9 3BY 201992 711199

Mr Promodah Datta

Grays Dental Centre 65/67 High Street Grays Essex RM17 6NX 2 01375 382166

Mr Mahendran Rajeevan

Addison Dental Practice Chadwick House Hamstel Road Harlow Essex CM20 1DP 2 01279 425640





Payal Sharma



Mohammed Chohan



Jinesh Vaghela



Pomi Datta



Speakers

Autumn Term 2016 - 2017

Mr Imran Sharif

Norfolk Dental Specialists 1 Victoria Street Norwich NR1 3QX 2525

Mr Stephen Denny

The Benfleet Dental Clinic 174 High Road Benfleet Essex SS7 5LD 2 01268 755357

Miss Amy Schiller

Operational Director for Communicy Dental Services in Suffolk Blomfield Dental Practice Looms Lane Bury St Edmunds Suffolk IP33

Mr Jason Stokes

8 St Peters Court King Street Norwich NR1 1PB 201603 628963

Mr Martin Lazenby

17 Clarence Road Southend-onSea Essex SS1 1AN





Imran Sharif



Stephen Denny

Amy Schiller

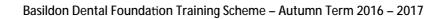


Jason Stokes



6

Martin lazenby



Speakers

Autumn Term 2016 - 2017

Mr Mike Kelly

Southview Dental Centre Southview Edenbridge Kent TN8 5NR 2 01732 865021

Mr David Madan

81 Rayleigh Road Hutton Brentwood Essex CM13 1AP 2 1392 444456









David Madan



Notes

Calendar 2016 -2017



2016

Friday 2nd September First Day of Autumn Term	Study Day at Basildon Hospital Education Centre.
Thursday 8th and Friday 9th September	Residential Course for Trainees at Orsett Hall. Educational Supervisors to be present from 10am on Friday 9th September
Tuesday 18th October	Early Stage Review Interviews
Monday 7th to Friday 11th November	Study Day at British School of Racing, Newmarket. Some members of Foundation Training group present each day.
Monday 5th December Last Day of Autumn Term	First 12 Topics of Foundation Skills to be marked. Educational Supervisors to be present from 9am

2017

4th January - 3rd February	Practice Mid Year Visits - dates and time to be arranged.
Friday 10th February First Day of Spring Term	
Thursday-Friday 30/31st March	Residential. Stoke-by-Nayland, Nr Colchester, Suffolk
Friday 7th April Last day of Spring Term	Audit presentation day. ESs present all day from 9.30am
Friday 28th April First Day of Summer Term	
Thursday 25th to Saturday 27th May	British Dental Association Conference, Manchester
Friday 7th July Last Day of Summer Term	Case Presentation Day. ESs present all day from 9.00am.